

NOTE: OE valves are shown in rest position and should be tested in rest position unless otherwise indicated. Test locations are pointed to with an arrow. Springs are not shown for visual clarity. Low vacuum reading indicates wear and Sonnax parts noted for replacement. For specific vacuum test information, refer to individual part instructions included in kits and available at www.sonnax.com.

Front Control Valve Body • AW55-50SN Shown

(No exhaust style)

No neutral control

 No Drive Slips in Drive

59947-35K

Neutral Relay Valve

Replace with Sonnax Part No.

Requires F-59947-TL34 & VB-FIX

T

Zip Kit[®] AW55-50SN-ZIP Available.

Click on Sonnax part numbers to see more information.

Solenoid Modulator Valve

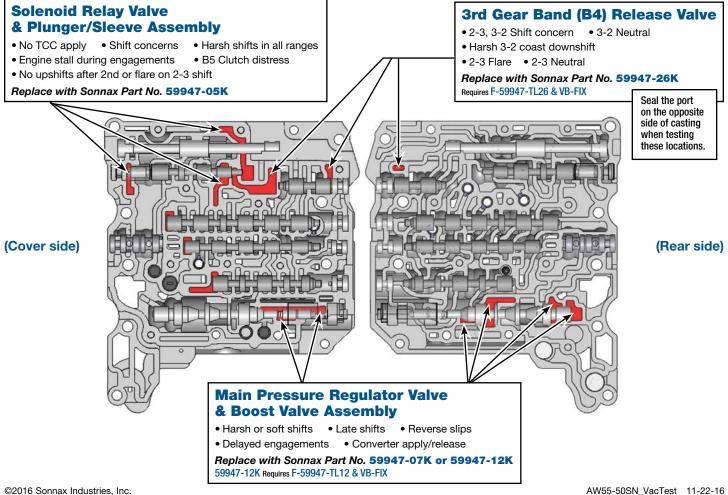
- . Loss of 3rd, 4th and 5th gear
- No TCC apply Low line pressure
- Delayed Forward 2-3 Flare upshifts
- 5th Gear only

Replace with Sonnax Part No.

59947-34K

Requires F-59947-TL34 & VB-FIX

Middle Control Valve Body • AW55-50SN Shown



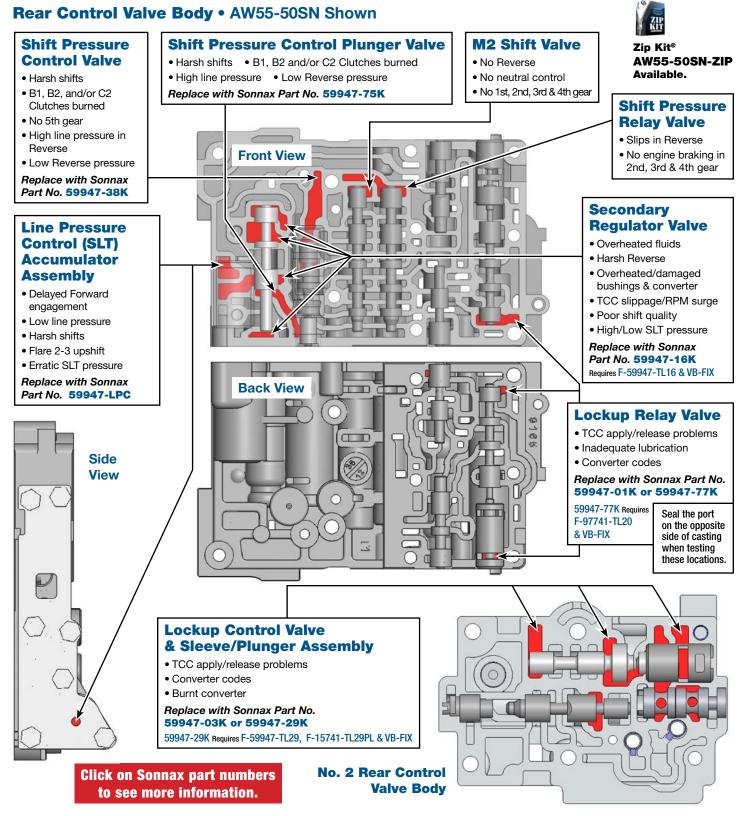
©2016 Sonnax Industries, Inc.





Critical Wear Areas & Vacuum Test Locations

NOTE: OE valves are shown in rest position and should be tested in rest position unless otherwise indicated. Test locations are pointed to with an arrow. Springs are not shown for visual clarity. Low vacuum reading indicates wear and Sonnax parts noted for replacement. For specific vacuum test information, refer to individual part instructions included in kits and available at **www.sonnax.com**.



©2016 Sonnax Industries, Inc.

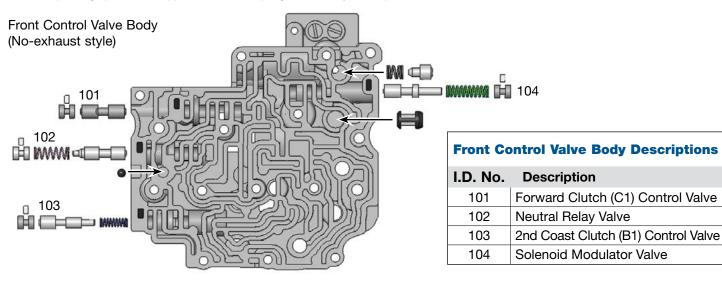
AW55-50SN_VacTest 11-22-16

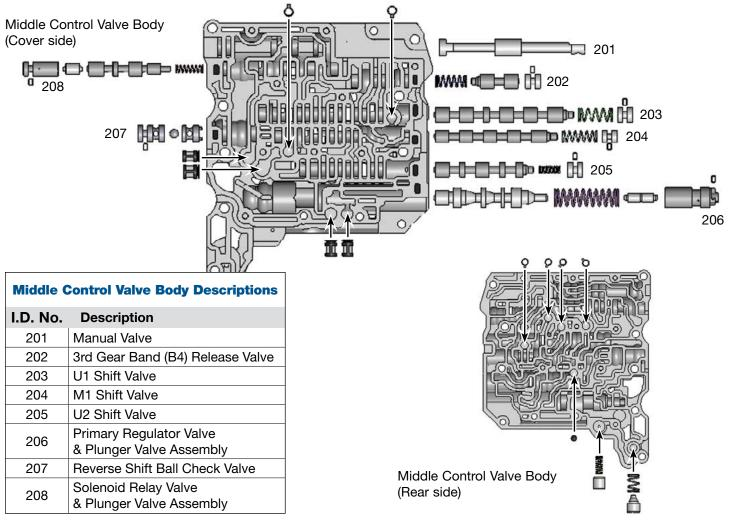


OE Exploded View

Front & Middle Control Valve Body • AW55-50SN Shown

NOTE: Depending upon vehicle application, the OE springs shown may not be present.





©2016 Sonnax Industries, Inc.



OE Exploded View

Rear & No. 2 Rear Control Valve Body • AW55-50SN Shown

